# **IPFC Stabilization And Performance Enhancement With The Effective Artificial Neural Network (ANN) Controller**

R. Jayachandra<sup>1</sup>, Prof. G. Tulasi Ram Das<sup>2</sup>

<sup>1</sup>Research scholar <sup>2</sup>Ph D

**Abstract:** This painting offers a more grounded FACTS regulator for overseeing strength float in IPFC transmission structures. Vulnerability among controllers, significant expenses, and tremendous postpones in transmission line creation are a couple of the difficulties which have brought about the immense voltage variance bandwidth that exists in loads of regions today. Tackling those inconveniences will require the use of an innovative vision concerning all elements concerned. Lowinfluence innovations like bendy AC transmission structures (FACTS) and dc associations have been affirmed to be a solid and worth strong method for further developing transmission capacity and steadfastness throughout the long term. Interline power skim regulator (IPFC) is another FACTS regulator idea for assortment repayment that has the specific capacity of taking care of power accepting the way things are all through many follows in a substation. In this review, a five-level flowed H-Bridge inverter IPFC with Artificial Neural Network (ANN) regulator is proposed for the better essential gadget in general execution, consonant markdown, quicker reaction, and settling to regular working circumstances. The brain network is developed and talented inside the MATLAB/Neural Network Fitting Tool (NNFT) system. This perception looks at a five-stage flowed H-Bridge inverter IPFC with Artificial Neural Network (ANN) regulator to a flowed IPFC with the fluffy rationale regulator. With the IPFC ANN regulator, general symphonious bending (THD) is decreased and the voltage profile is kept up. List TERM: Interline power accepts the way things are regulators (IPFC), staggered inverters, oversee calculations, voltage supply converters, and ANN regulators, FACTS devices.

### INTRODUCTION

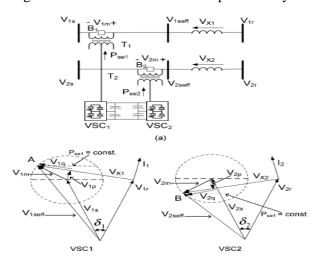
The examinations and executions of FACTS regulators, notwithstanding their ability to upgrade energy framework security, definitely stand out in most recent years. This became executed via zeroing in on FACTS regulators' ability to relieve voltage vacillations as well as further develop voltage balance. The effect of regulators on energy machine FACTS ampleness, then again, has obtained little interest. Realities devices work on the outstanding dependability of organization transmission. They decrease the expense of force and improve network execution. Series pay and shunt remuneration are the two sorts. EHV lines gain from series repayment [1-4]. The capacitor is associated in series with the organization at whatever point it is required. This further develops contraption balance while developing transmission capacity. The IPFC (interline strength-stream regulator) is a progressive and further developed FACTS

regulator that can be used for dynamic pay and strong power-take the path of least resistance control between transmission areas. The effect of IPFC on the dependability of composite delivering and transmission energy frameworks is researched in this review. By presenting a fresh the box new line or changing the ongoing circuit, series remuneration can be used to work on a framework, expand strength switch, and reduce misfortunes [5-7]. Power stream control in transmission lines, brief equilibrium, and voltage control are the different significant obligations of those devices. The IPFC (interline strength float regulator) has arisen as a well well-knownncentrate on the topic lately as a result of its capacity to simultaneously change many lines. The IPFC capacities as a series repayment for a FACTS instrument [8-12]. For cutting-edge ordinary machine execution, symphonious rebate, faster response, and settling to regular working circumstances, a 5-stage flowed H-Bridge inverter IPFC with Artificial Neural Network (ANN) regulator is

proposed in this investigation. MATLAB/Neural Network Fitting Tool (NNFT) is utilized to make and show the thbrain'sin local area. This exploration contrasts a flowed IPFC and a fluffy good judgment regulator to a 5-stage flowed H-Bridge inverter IPFC with Artificial Neural Network (ANN) regulator. THD is diminished and the voltage profile is kept up with the IPFC ANN regulator.

## BASIC STRUCTURE & FUNCTION OF IPFC:

An IPFC is portrayed schematically. Protected door Bipolar Junction (IGBT) thyristor valves are utilized in two got-back-to-again voltagesupply converters (VSCs). The voltages created utilizing the VSCs are of fluctuating significance and segment viewpoint. Utilizing series transformers, those voltages are infused in series with the checked transmission lines. The voltage phasors portray the infused voltages. A common dc-hyperlink interfaces the converters VSC1 and VSC2. The IPFC phasor chart is portrayed. The haggled genuine and receptive powers of the separate transmission follow are resolved to utilize the and quadrature-fragment in-stage added substances of infused voltage, individually, in regards to the transmission-line present day



[13-15]. The equivalent VSC changes over the real energy traded on the air conditioner terminal into dc power, which shows a negative or viable interest in the dc association. Accordingly, each VSC's genuine power should be equivalent to the real strength haggled across the dc strains by the option VSC. At factor A, VSC1 is utilized. Subsequently, in ortosfy VSC1's real energy need, VSC2 ought to be worked close by the free voltage pay line, like component B. As proof, remember:

$$P_{se1} + P_{se2} = V_{1p}I_1 + V_{2p}I_2 = 0$$

Every converter station's prudent capacities can be separated into two territories. The protective gadget will pass all added substances assuming a disappointment happens that impacts every one of them. An assortment transformer disappointment, for instance, could bring about the detour breaker bypassing the comparing SSSC. There are many debacles that easiest influence one variable, and the best method for guarding yourself is to pass the messed-up component. At the point when the IGBT thyristor module in a VSC valve comes up short, for a case, the IGBT module should be supplanted.

**(b)** 

Fig.1 (a) Schematic representation b) Phasor diagram.

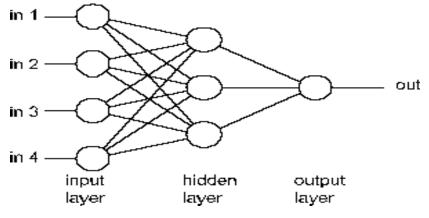
#### **Control strategies**

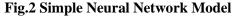
# Artificial Neural Network Controller (ANN):

Fake brain organizations (ANNs) have developed as broad speculations of numerical

styles of natural uncertain frameworks. There changed into an underlying rush of leisure activity in brain networks following McCulloch and Pitts' (1943) presentation of less troublesome neurons (additionally called connectionist models or equal apportioned handling). Fake neurons, routinely called neurons or hubs, are the brain organization's center handling added substances. In a workedon numerical model of the neuron, the results of neurotransmitters are addressed with the guide of association loads that change the impact of related input markers, and the nonlinear direction of neurons is addressed by utilizing an exchange trademark. The neuron drive is determined from the weighted amount of the information signals, which is changed over with the guide of the exchange trademark. Getting to know the capacity of an engineered neuron is performed through changing the loads as indicated by concentrating on a set of rules. In the essential plan, input stowed away, and yield layers are the three styles of neuron layers. In feed-forward networks, signal accepts the way

things are from contribution to vield is unequivocally feed-ahead. contraptions There aren't any remark linkages in realities handling, which could length various (layers of) gadgets. At the point when a bunch of data sources is executed in a brain organization, it needs to make the inclined toward a set of results [16-19]. The power of a hyperlink is not entirely set in stone by the dispersion of techniques [28,29]. To lay out the loads expressly, one strategy is to delegate deduced aptitude. A 5-stage flowed H-Bridge inverter IPFC with an Artificial Neural Network (ANN) regulator is proposed for this investigation normal advanced machine execution, symphonious markdown, faster response, and settling to regular drama working particles.





## Funct The functionality aural network with IPFC:

1. The engineering of a counterfeit brain local area (ANN) is layered. The info, yield, and secret layers all influence these.

2. In a Neural organization, pre-characterize records for framework adjustment inside the type of an obligation cycle.

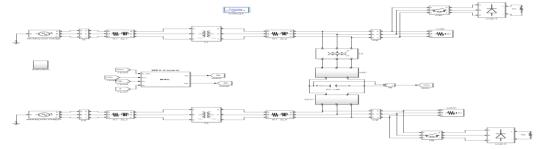
3. At long last, to make up for the lattice in the

recipient stop, a brain network classifier recognizes the expected records.

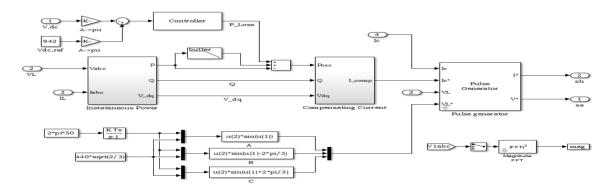
4. In these data-pushed frameworks, the obligation cycle age is relying upon communicating network impedance.

5. From the transmitter to the recipient, the brain local area has now given appropriate impedance coordination.

#### Simulation Results

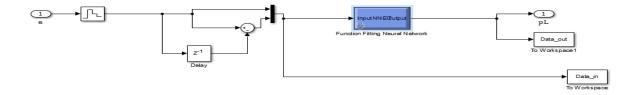


**Fig.3 Simulation diagram** 



#### **Fig.4 Simulation Controller diagram**

A test device for the utilization of the IPFC and an Artificial Neural Network (ANN) regulator has been made for this assessment. The beats are brought to a flowed 5-stage inverter. The hysteresis regulator, PR regulator, fluffy sound judgment regulator, and Artificial Neural Network (ANN) regulator are contrasted inside the IPFC and a five-level flowed inverter. Fig. Five portrays a reproduction of an Artificial Neural Network (ANN) regulator.

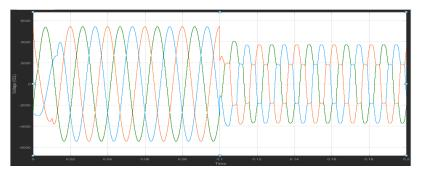


#### Fig.5 Simulation ANN Controller diagram

At the point when the contraption load is high and the IPFC isn't dependably there, the resulting voltage from the stockpile or transmission voltage drops to six kV, as displayed in the chart under. Transmission line 2 has an equivalent voltage. This will infer the provisions have an effect. Accordingly, FACTS gadgets are utilized to discard this difficulty and fix voltage dependability (Fig.6).



Fig. 6: The voltage at the end of transmission line 1 when IPFC is not connected.



# Fig. 7. In the absence of the f IP the FC, the voltage at the end of transmission line 1 when the load is quickly raised at 0.1 seconds.

At the point when the weight is quickly extended for 0.1 seconds and the framework is presently connected with the IPFC, the gadget may be fit for controlling the weighted voltage inside the shortfall of the IPFC, similar to the occasion above. In this situation, the IPFC is built with the help of an ANN regulator. The IPFC allows the machine to harvest eleven kV voltage regardless of whether the weight is quickly expanded at 0.1 seconds. At the point when the weight is quickly raised, however, little music appears to be inside the framework. Line 2 so has a similar result. At the point when the heap is quickly raised within the sight of the IPFC and an ANN regulator, the resulting lt voltage is generally smooth with little unsettling influences (Fig.8). The voltage of line 1, while the weight is expanded at the same time at zero.1 second within the sight of IPFC-ANN

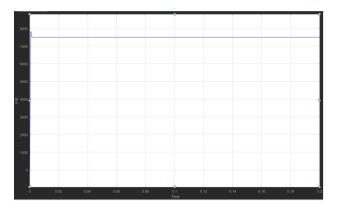
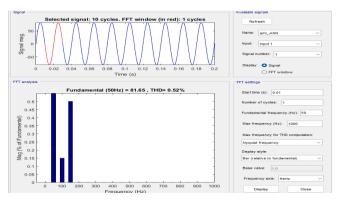
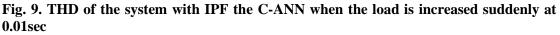


Fig. 9. DC Voltage (Vd five-level-five-level inverter





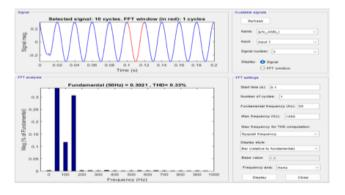


Fig. 10. THD of the system with IPF the C-ANN when the load is increased suddenly at 0.1sec

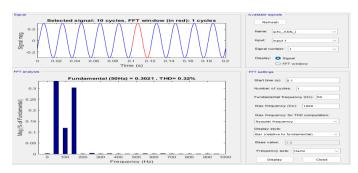


Fig. 11. THD of the system with the FC-ANN when the load is increased suddenly at 0.1sec TABLE I

CONTROLLER	During normal the load (%)		Witthe h sudden increase in load (%)	
	v	I	v	I
Hysteresis controller	5.35	23	4.30	21.10
PR controller	1.67	9.13	1.75	9.11
Fuzzy logic controller	0.56	5.84	0.91	5.84
ANN controller	0.32	0.52	0.33	0.52

#### Conclusion

This exploration thinks about the exhibition of fundamental FACTS contraptions while the consonant is diminished, including IPFC. strength move between the Adaptable organizations is empowered with the guide of the reception of a five-level flowed H-Bridge inverter. In its most essential shape (i.e., with just two assortment converters), the IPFC might be advantageous for restoring structures. Following a difference of control calculations, the most extreme ideal regulator for holding device balance is analyzed. Why keep up with consistent power superior grade, the IPFC with diminishes ANN regulator absolute symphonious bending (THD). In this assessment, the IPFC is still up in the air to be extra productive than the IPFC-FLC because of the lower consonant substance and simple result voltage. Accordingly, the IPFC with the ANN regulator is generally alluring for voltage-related transmission line difficulties.

### REFERENCES

[1] B. FardSperling Sperling, E. Uzunovic, and S. Zelingher, "Multi converter FACTS Devices: The Generalized Unified Power Flow Controller (GUPFC)," in Proc. IEEE Power Engineering Society Summer Meeting, vol. 2, pp. 1020-1025, 2000.

[2] V. D. Valencia, U. D. Annakkage, A. M. Gole, P. Demchenko, and D. Jacobson, "Interline Power Flow ControllSteady-Stateeady State Operation," in Proc. Canadian Conference on Electrical and Computer Engineering, IEEE CCECE 2002, vol. 1, pp. 280-284, 2002.

[3] X. Wei, J. H. Chow, B. Fardanesh, and A. A. Edris, "A Dispatch Strategy for an Interline Power Flow Controller Operating at RaCapacitycity," In Proc. PSCE 2004 - Power Systems Conference and Exposition, IEEE PES, New York, 2004.

[4] J. Sun, L. HopSperlingShperling, B. Fardanesh, M. Graham, M. Parisi, S. Macdonald, S. Bhattacharya, S. Berkowitz, and A. A. Edris, "Working Characteristics of the Convertible Static Compensator on the 345 kV Network," in Proc. PSCE 2004 - Power Systems Conference and Exposition, IEEE PES, New York, vol. 2, pp. 732-738, 2004.

[5] B. Fardanesh, "Ideal Utilization, Sizing, and Steady-State Performance Comparison of Multi converter VSC-Based FACTS Controllers," IEEE Transactions on Power Delivery, vol. 19, no. Three, pp. 1321-1327, 2004.

[6] L. Sun, S. Mei, Q. Lu, and J. Mama, "Use of GUPFC in China's Sichuan Power Grid -Modeling, Control Strategy and Case Study," Proc. IEEE Power Engineering Society General Meeting, vol. 1, pp. One hundred 75 181, 2003.

[7] X. P. Zhang, "Multiterminal Voltage-Sourced Converter-Based HVDC Models for Power Flow Analysis," IEEE Transactions on Power Systems, vol. 19, no. 4, pp. 1877-1884, 2004.

[8] X. P. Zhang, E. Handschin, and M. Yao, "Displaying of the Generalized Unified Power Flow Controller (GUPFC) in a Nonlinear Interior Point OPF," IEEE Transactions on Power Systems, vol. 16, no. 3, pp. 367-373, 2001.

[9] R. L. Vasquez-Arnez and L. C. Z. Jr, "Multi-Line Power Flow Control: An Evaluation of the GIPFC (Generalized Interline Power Flow Controller)," in sixth Int. Conf. On Power Systems Transients - IPST 2005, Montreal, Canada, 2005.

[10] Y. Zhang, C. Chen, and Y. Zhang, "A Novel Power Injection Model of IPFC for Power Flow Analysis Inclusive of Practical Constraints," IEEE Transactions on Power Systems, vol. 21, no. Four, pp. 1550 - 1556, 2006.

[11] L. Gyugyi, K. K. Sen, and C. D. Schauder, "The Interline Power Flow Controller Concept: A New Approach to Power Flow Management in Transmission System," IEEE Trans. Power Delivery, vol. 14, no.Three, pp.1115-1123, 1999.

[12] N. G. Hingorani and L. Gyugyi, "Figuring out FACTS: Concepts and Technology of

Flexible AC Transmission Systems," New York, IEEE Press, 2000.

[13] R. L. Vasquez-Arnez and L. C. Z. Jr, "A Novel Approach for Modeling the Steady-State VSC-Based Multiline FACTS Controllers and their functional requirements," IEEE exchanges on power transport natural for book underneath code TPWRD-00763Prasada Raoasadarao K.V.S., Krishna Rao K.V., Bala Koteswara Rao P., Abishai T., Power excellent improved associated connected PV frameworks the utilization of inordinate move forward DC converter. International Journal of Electrical and Computer Engineering, vol. 7, no. 2, pp. 720-728 (2017).

[14] Swapna Sai P., Rajasekhar G.G., Vijay Muni T., Sai Chand M., Power top of the line and custom strength improvement the use of UPQC, International Journal of Engineering and Technology (UAE), vol. 7, no. 2, pp. 41-43 (2018).

[15] Seetharamudu S., Pakkiraiah B., another converter geography intended for flowed h span fifteen phase inverter, International Journal of Engineering and Advanced Technology, Is absolute. 8, Iss. 6S3, pp. 792-795 (2019).

[16] Jyothi B., Venu Gopala Rao M., Performance assessment of 3-level five-portion staggered inverter geographies, International Journal of Electrical and Computer Engineering, vol. 7, no. 4, pp. 1696-1705 (2017).

[17] Moulali S., Muni Vijay, Subrahmanyam Y., Kesav S., A Flying Capacitor Multilevel Topology for PV System with APOD and POD Pulse Width Modulation, Journal of Advanced Research in Dynamical and Control Systems, vol. 10, no. 2, pp. 96-101 (2018).

[18] Ilhami Colak, Ersan Kabalci, Ramazan Bayindir, Review of staggered voltage source inverter geographies and control plans, Energy Conversion and Management doors. 52, Iss. 2, pp. 1114-1128 (2011).

### AUTHORS



**R. Jayachandra** has obtained his M. Tech degree from JNTU Hyderabad. He has more than10 years of teaching experience. He published 4 research papers at Nthenationall & International levels He is presently a research scholar at JNTUH, Hyderabad Telangana. He is working in the area of FACTS Controllers & Algorithms.

E-mail: saimedha.J@gmail.com



**Prof. G. Tulasi Ram Das** has obtained his M.E from Osmania University and Ph. D from IIT Madras. He has more than 30 years of teaching experience. He has published 151 research papers at the National and International levels. His research area is Industrial Drives and Fact devices. Telangana, India. **E-mail: das123tulasiram@gmail.com.**